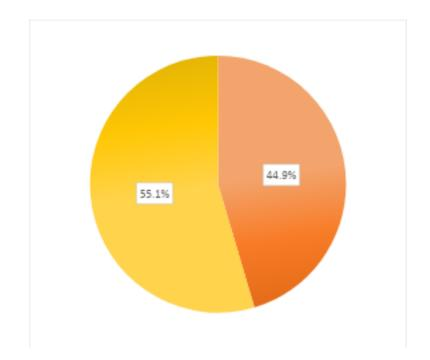
### INFORMATION ON MALAYSIAN STUDENTS IN USA (SEVP MARCH 2025)

According to Homeland Security Study in the States (<u>https://studyinthestates.dhs.gov/</u>), there are **4,771** Malaysian students who are currently pursuing their tertiary education in more than 4,000 higher education institutions in the U.S.

For your information, there are **56,282** international students from South-Eastern Asia and **0.44** percent of international students are from Malaysia.

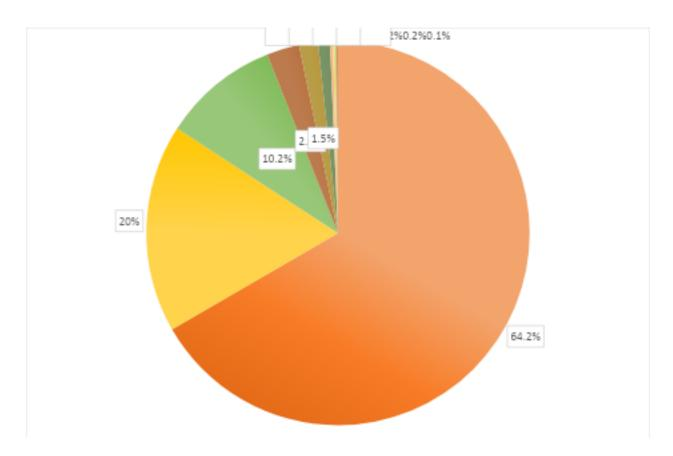
GENDER	NUMBER OF STUDENTS	%
Male	2630	55.1%
Female	2141	44.9%

#### MALAYSIAN STUDENTS BY GENDER



ACADEMIC LEVEL	NUMBER OF STUDENTS	%
Associate	126	2.6%
Bachelors	3061	64.2%
Doctorate	485	10.2%
Flight School	3	0.1%
Language Training	20	0.4%
Masters	954	20%
Other	70	1.5%
Other Vocational School	11	0.2%
Primary	10	0.2%
Secondary	31	0.6%

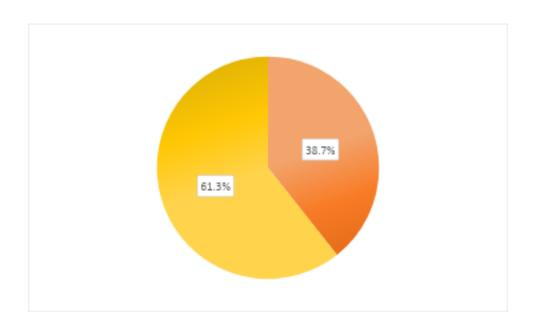
#### MALAYSIAN STUDENTS BY ACADEMIC LEVEL



Majority of Malaysian students pursued majors in STEM fields (2,860 students), where Engineering is the preferable field of study (<u>https://opendoorsdata.org/</u>).

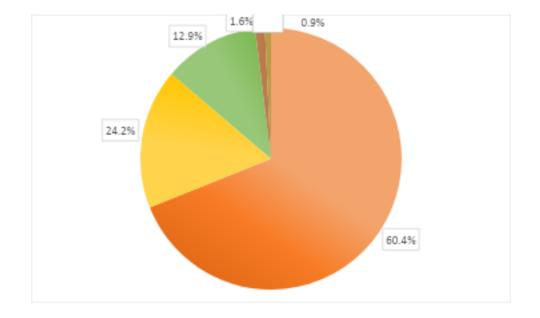
GENDER	NUMBER OF STUDENTS	%
Male	1752	61.3%
Female	1108	38.7%

#### MALAYSIAN STUDENTS BY GENDER (STEM)



ACADEMIC LEVEL	NUMBER OF STUDENTS	%
Associate	45	1.6%
Bachelors	1726	60.4%
Doctorate	369	12.9%
Masters	693	24.2%
Other	26	0.9%

### MALAYSIAN STUDENTS BY ACADEMIC LEVEL (STEM)



### MALAYSIAN STUDENTS BY STATE

NUM	STATE	NUM OF STUDENT (only students with F1 & M1 visa)
1	ALASKA	0
2	ALABAMA	11
3	ARKANSAS	27
4	ARIZONA	86
5	CALIFORNIA	821
6	COLORADO	50
7	CONNECTICUT	44
8	WASHINGTON DC	15
9	DELAWARE	7
10	FLORIDA	90
11	GEORGIA	80
12	GUAM	0
13	HAWAII	11
14	IOWA	229
15	IDAHO	16
16	ILLINOIS	199
17	INDIANA	180
18	KANSAS	109
19	KENTUCKY	38
20	LOUISIANA	22
21	MASSACHUSETTS	223
22	MARYLAND	55
23	MAINE	10
24	MICHIGAN	313
25	MINNESOTA	168
26	MISSOURI	71
27	NORTHERN MARIANA ISLANDS	0
28	MISSISSIPPI	7
29	MONTANA	1
30	NORTH CAROLINA	49
31	NORTH DAKOTA	14

32	NEBRASKA	115
33	NEW HAMSPHIRE	11
34	NEW JERSEY	53
35	NEW MEXICO	3
36	NEVADA	3
37	NEW YORK	316
38	OHIO	209
39	OKLAHOMA	93
40	OREGON	65
41	PENNSYLVANIA	223
42	PUERTO RICO	1
43	RHODE ISLAND	16
44	SOUTH CAROLINA	11
45	SOUTH DAKOTA	17
46	TENNESSEE	21
47	TEXAS	156
48	UTAH	34
49	VIRGINIA	54
50	VIRGIN ISLANDS	0
51	VERMONT	4
52	WASHINGTON STATE	172
53	WISCONSIN	234
54	WEST VIRGINIA	11
55	WYOMING	3
56	CANADA	NA
	TOTAL	4771

TOP 10 STATES	WITH MALAYSIAN STUDENTS
---------------	-------------------------

NUM	STATE	NUM OF STUDENT (only students with F1 & M1 visa)
1	CALIFORNIA	821
2	NEW YORK	316
3	MICHIGAN	313
4	WISCONSIN	234
5	IOWA	229
6	MASSACHUSETTS	223
7	PENNSYLVANIA	223
8	OHIO	209
9	ILLINOIS	199
10	INDIANA	180

## INFORMATION ON MALAYSIAN STUDENTS IN USA (BY JURISDICTION)

EDUCATION MALAYSIA	NUM OF STUDENT
Washington DC	1763 (37%)
Chicago	1742 (36%)
Los Angeles	1265 (27%)
TOTAL	4770



ith mapchart.ne

# JURISDICTION FOR EDUCATION MALAYSIA WASHINGTON DC

NUM	STATE	NUM OF STUDENT (only students with F1 & M1 visa)
1	ALABAMA	11
2	ARKANSAS	27
3	CONNECTICUT	44
4	DELAWARE	7
5	FLORIDA	90
6	GEORGIA	80
7	KENTUCKY	38
8	LOUISIANA	22
9	MAINE	10
10	MARYLAND	55
11	MASSACHUSETTS	223
12	MISSISSIPPI	7
13	NEW HAMSPHIRE	11
14	NEW JERSEY	53
15	NEW YORK	316
16	NORTH CAROLINA	49
17	OHIO	209
18	PENNSYLVANIA	223
19	RHODE ISLAND	16
20	SOUTH CAROLINA	11
21	TENNESSEE	21
22	TEXAS	156
23	VERMONT	4
24	VIRGINIA	54
25	WASHINGTON DC	15
26	WEST VIRGINIA	11
27	CANADA	NA
TOTAL	. STUDENTS	1763

# JURISDICTION FOR EDUCATION MALAYSIA CHICAGO

NUM	STATE	NUM OF STUDENT (only students with F1 & M1 visa)
1	ILLINOIS	199
2	INDIANA	180
3	IOWA	229
4	KANSAS	109
5	MICHIGAN	313
6	MINNESOTA	168
7	MISSOURI	71
8	NEBRASKA	115
9	NORTH DAKOTA	14
10	OKLAHOMA	93
11	SOUTH DAKOTA	17
12	WISCONSIN	234
ΤΟΤΑ	L STUDENTS	1742

## JURISDICTION FOR EDUCATION MALAYSIA LOS ANGELES

NUM	STATE	NUM OF STUDENT (only students with F1 & M1 visa)
1	ALASKA	0
2	ARIZONA	86
3	CALIFORNIA	821
4	COLORADO	50
5	HAWAII	11
6	IDAHO	16
7	MONTANA	1
8	NEVADA	3
9	NEW MEXICO	3
10	OREGON	65
11	UTAH	34
12	WASHINGTON STATE	172
13	WYOMING	3
TOTAL	STUDENTS	1265

Prepared by,

EDUCATION MALAYSIA WASHINGTON DC MARCH 2025